

OPTIMIZING ANDROID UI

**PRO TIPS FOR CREATING SMOOTH AND
RESPONSIVE APPS**



@CYRILMOTTIER



GET TO KNOW JAVA



**DON'T USE BOXED TYPES
UNNECESSARILY**



```
HashMap<Integer, String> hashMap = new HashMap<Integer, String>();  
hashMap.put(665, "Android");  
hashMap.put(666, "rocks");  
  
hashMap.get(666);
```

```
HashMap<Integer, String> hashMap = new HashMap<Integer, String>();  
hashMap.put(665, "Android");  
hashMap.put(666, "Apple");  
  
hashMap.get(666);
```

Integer is not int

BECOMES

666



666
DREAMS

new Integer(666)
REALITY

QUESTION

Would the result have been the same if we had been trying to add "Android" with 42 as key?

QUESTION

Would the result have been the same if we had been trying to add "Android" with 42 as key?

ANSWER

Yes

42 is the answer to the Java universe

QUESTION

Would the result have been the same if we had been trying to add "Android" with 42 as key?

ANSWER

42 is the answer

I AM JOKING

es
universe

QUESTION

Would the result have been the same if we had been trying to add "Android" with 42 as key?

ANSWER

No

Integer has an internal cache for [-128, 127]

SparseArray:

SparseArrays map integers to Objects. Unlike a normal array of Objects, there can be gaps in the indices. It is intended to be more efficient than using a HashMap to map Integers to Objects.

```
SparseArray<String> sparseArray = new SparseArray<String>();  
sparseArray.put(665, "Android");  
sparseArray.put(666, "rocks");  
  
sparseArray.get(666);
```

```
SparseArray<String> sparseArray = new SparseArray<String>();  
sparseArray.put(665, "Android");  
sparseArray.put(666, "rocks");  
  
sparseArray.get(666);
```

ints as keys,
Strings as values

```
SparseArray<String> sparseArray = new SparseArray<String>();  
sparseArray.put(665, "Android");  
sparseArray.put(666, "iOS");  
sparseArray.get(666);
```

no autoboxing, at all

ints as keys,
Strings as values

**REUSE AS MUCH AS
POSSIBLE**

NEVER DO THIS !!!

```
@Override
public View getView(int position, View convertView, ViewGroup parent) {

    final View itemView = mInflater.inflate(
        android.R.layout.two_line_list_item, // resource
        parent,                               // parent
        false);                               // attach

    ((TextView) itemView.findViewById(android.R.id.text1))
        .setText(TITLES.get(position));
    ((TextView) itemView.findViewById(android.R.id.text2))
        .setText(SUBTITLES.get(position));

    return itemView;
}
```

NEVER DO THIS !!!

```
@Override
public View getView(int position, View convertView, ViewGroup parent) {

    final View itemView = mInflater.inflate(
        android.R.layout.two_line_list_item, // resource
        parent,                               // parent
        false);                               // attach

    ((TextView) itemView.findViewById(android.R.id.text1))
        .setText(TITLES.get(position));
    ((TextView) itemView.findViewById(android.R.id.text2))
        .setText(SUBTITLES.get(position));

    return itemView;
}
```

inflate a new
View at every
getView call

convertView:

The old view to reuse, if possible. Note: You should check that this view is non-null and of an appropriate type before using. If it is not possible to convert this view to display the correct data, this method can create a new view.

(RE)USE THE CONVERTVIEW

@Override

```
public View getView(int position, View convertView, ViewGroup parent) {  
  
    if (convertView == null) {  
        convertView = inflater.inflate(  
            android.R.layout.two_line_list_item, // resource  
            parent,                               // parent  
            false);                             // attach  
    }  
  
    ((TextView) convertView.findViewById(android.R.id.text1))  
        .setText(TITLES.get(position));  
    ((TextView) convertView.findViewById(android.R.id.text2))  
        .setText(SUBTITLES.get(position));  
  
    return convertView;  
}
```

(RE)USE THE CONVERTVIEW

```
@Override
public View getView(int position, View convertView, ViewGroup parent) {
     check for a convertView

    if (convertView == null) {
        convertView = inflater.inflate(
            android.R.layout.two_line_list_item, // resource
            parent,                               // parent
            false);                              // attach
    }

    ((TextView) convertView.findViewById(android.R.id.text1))
        .setText(TITLES.get(position));
    ((TextView) convertView.findViewById(android.R.id.text2))
        .setText(SUBTITLES.get(position));

    return convertView;
}
```

(RE)USE THE CONVERTVIEW

@Override

public View getView(int position, View convertView, ViewGroup parent) {

check for a convertView

if (convertView == null) {

convertView = mInflater.inflate(

android.R.layout.two_line_list_item,

parent,

false);

create a view only
when necessary

// parent

// attach

}

((TextView) convertView.findViewById(android.R.id.text1))

.setText(TITLES.get(position));

((TextView) convertView.findViewById(android.R.id.text2))

.setText(SUBTITLES.get(position));

return convertView;

}

**PREFER STATIC FACTORY
METHODS TO
CONSTRUCTORS**

```
private static final int MSG_ANIMATION_FRAME = 0xcafe;

public void sendMessage(Handler handler, Object userInfo) {
    final Message message = new Message();
    message.what = MSG_ANIMATION_FRAME;
    message.obj = userInfo;

    handler.sendMessage(message);
}
```

```
private static final int MSG_ANIMATION_FRAME = 0xcafe;

public void sendMessage(Handler handler, Object userInfo) {
    final Message message = new Message();
    message.what = MSG_ANIMATION_FRAME;
    message.obj = userInfo;

    handler.sendMessage(message);
}
```

creation of a new
Message instance

```
private static final int MSG_ANIMATION_FRAME = 0xcafe;

public void sendMessage(Handler handler, Object userInfo) {
    final Message message = Message.obtain();
    message.what = MSG_ANIMATION_FRAME;
    message.obj = userInfo;

    handler.sendMessage(message);
}
```

```
private static final int MSG_ANIMATION_FRAME = 0xcafe;

public void sendMessage(Handler handler, Object userInfo) {
    final Message message = Message.obtain();
    message.what = MSG_ANIMATION_FRAME;
    message.obj = userInfo;

    handler.sendMessage(message);
}
```

try to reuse
Message instances

Message.obtain(): Gets an object from a pool or create a new one

Want this in your app?



Go to

github.com/android/platform_frameworks_base



Find

[android.util](#)



Copy

[PoolableManager](#), [Pool](#), [Poolable](#), [Pools](#), [FinitePool](#), etc.



Paste

in your project



Enjoy

the easy-to-use object pooling mechanism

**PREFER STATIC VARIABLES
TO TEMPORARY VARIABLES**


```
@Override
```

```
public boolean onInterceptTouchEvent(MotionEvent event) {
```

```
    final int x = (int) event.getX();
```

```
    final int y = (int) event.getY();
```

```
    final Rect frame = new Rect();
```

```
    // Are we touching mHost ?
```

```
    mHost.getHitRect(frame);
```

```
    if (!frame.contains(x, y)) {
```

```
        return false;
```

```
    }
```

```
    return true;
```

```
}
```

```
@Override
public boolean onInterceptTouchEvent(MotionEvent event) {

    final int x = (int) event.getX();
    final int y = (int) event.getY();
    final Rect frame = new Rect();

    // Are we touching
    mHost.getHitRect(frame);
    if (!frame.contains(x, y)) {
        return false;
    }

    return true;
}
```

creation of a new
Rect instance

```
private final Rect mFrameRect = new Rect();
```

```
@Override
```

```
public boolean onInterceptTouchEvent(MotionEvent event) {
```

```
    final int x = (int) event.getX();
```

```
    final int y = (int) event.getY();
```

```
    final Rect frame = mFrameRect;
```

```
    // Are we touching mHost ?
```

```
    mHost.getHitRect(frame);
```

```
    if (!frame.contains(x, y)) {
```

```
        return false;
```

```
    }
```

```
    return true;
```

```
}
```

```
private final Rect mFrameRect = new Rect();
```

```
@Override
```

create a single Rect

```
public boolean onInterceptTouchEvent(MotionEvent event) {
```

```
    final int x = (int) event.getX();
```

```
    final int y = (int) event.getY();
```

```
    final Rect frame = mFrameRect;
```

```
    // Are we touching mHost ?
```

```
    mHost.getHitRect(frame);
```

```
    if (!frame.contains(x, y)) {
```

```
        return false;
```

```
    }
```

```
    return true;
```

```
}
```

```
private final Rect mFrameRect = new Rect();
```

create a single Rect

```
@Override
```

```
public boolean onInterceptTouchEvent(MotionEvent event) {
```

```
    final int x = (int) event.getX();
```

```
    final int y = (int) event.getY();
```

```
    final Rect frame = mFrameRect;
```

always use the same
instance of Rect

```
    // Are we touching mHost ?
```

```
    mHost.getHitRect(frame);
```

```
    if (!frame.contains(x, y)) {
```

```
        return false;
```

```
    }
```

```
    return true;
```

```
}
```

**REMEMBER STRINGS ARE
ELIGIBLE TO GARBAGE
COLLECTION**

```
public class CharArrayBufferAdapter extends CursorAdapter {

    private interface DataQuery {
        int TITLE = 0;
        int SUBTITLE = 1;
    }

    public CharArrayBufferAdapter(Context context, Cursor c) {
        super(context, c);
    }

    @Override public void bindView(View view, Context context, Cursor cursor) {
        final TwoLineListItem item = (TwoLineListItem) view;
        item.getText1().setText(cursor.getString(DataQuery.TITLE));
        item.getText2().setText(cursor.getString(DataQuery.SUBTITLE));
    }

    @Override public View newView(Context context, Cursor cursor, ViewGroup parent) {
        return LayoutInflater.from(context).inflate(
            android.R.layout.two_line_list_item, parent, false);
    }
}
```




```
public class CharArrayBufferAdapter extends CursorAdapter {

    private interface DataQuery {
        int TITLE = 0;
        int SUBTITLE = 1;
    }

    public CharArrayBufferAdapter(Context context, Cursor c) {
        super(context, c);
    }

    @Override public void bindView(View view, Context context, Cursor cursor) {
        final TwoLineListItem item = (TwoLineListItem) view;
        item.getText1().setText(cursor.getString(DataQuery.TITLE));
        item.getText2().setText(cursor.getString(DataQuery.SUBTITLE));
    }

    @Override public View newView(Context context, Cursor cursor, ViewGroup parent) {
        return LayoutInflater.from(context).inflate(
            android.R.layout.two_line_list_item, parent, false);
    }
}
```



getString means
new String

```
private static class ViewHolder {
    CharArrayBuffer titleBuffer = new CharArrayBuffer(128);
    CharArrayBuffer subtitleBuffer = new CharArrayBuffer(128);
}

@Override public void bindView(View view, Context context, Cursor cursor) {
    final TwoLineListItem item = (TwoLineListItem) view;
    final ViewHolder holder = (ViewHolder) view.getTag();

    final CharArrayBuffer titleBuffer = holder.titleBuffer;
    cursor.copyStringToBuffer(DataQuery.TITLE, titleBuffer);
    item.getText1().setText(titleBuffer.data, 0, titleBuffer.sizeCopied);

    final CharArrayBuffer subtitleBuffer = holder.subtitleBuffer;
    cursor.copyStringToBuffer(DataQuery.SUBTITLE, subtitleBuffer);
    item.getText2().setText(subtitleBuffer.data, 0, subtitleBuffer.sizeCopied);
}

@Override public View newView(Context context, Cursor cursor, ViewGroup parent) {
    final View v = LayoutInflater.from(context).inflate(
        android.R.layout.two_line_list_item, parent, false);
    v.setTag(new ViewHolder());
    return v;
}
```

```

private static class ViewHolder {
    CharArrayBuffer titleBuffer = new CharArrayBuffer(128);
    CharArrayBuffer subtitleBuffer = new CharArrayBuffer(128);
}

@Override public void bindView(View view, Context context, Cursor cursor) {
    final TwoLineListItem item = (TwoLineListItem) view;
    final ViewHolder holder = (ViewHolder) view.getTag();

    final CharArrayBuffer titleBuffer = holder.titleBuffer;
    cursor.copyStringToBuffer(DataQuery.TITLE, titleBuffer);
    item.getText1().setText(titleBuffer.data, 0, titleBuffer.sizeCopied);

    final CharArrayBuffer subtitleBuffer = holder.subtitleBuffer;
    cursor.copyStringToBuffer(DataQuery.SUBTITLE, subtitleBuffer);
    item.getText2().setText(subtitleBuffer.data, 0, subtitleBuffer.sizeCopied);
}

@Override public void attachBuffersToItemView(Context context, Cursor cursor, ViewGroup parent) {
    final View v = LayoutInflater.from(context).inflate(
        R.layout.two_line_list_item, parent, false);
    v.setTag(new ViewHolder());
    return v;
}

```

attach buffers to
the itemview

```
private static class ViewHolder {
    CharArrayBuffer titleBuffer = new CharArrayBuffer(128);
    CharArrayBuffer subtitleBuffer = new CharArrayBuffer(128);
}
```

```
@Override public void bindView(View view, Context context, Cursor cursor) {
    final TwoLineListItem item = (TwoLineListItem) view;
    final ViewHolder holder = (ViewHolder) view.getTag();

    final CharArrayBuffer titleBuffer = holder.titleBuffer;
    cursor.copyStringToBuffer(DataQuery.TITLE, titleBuffer);
    item.getText1().setText(titleBuffer.data, 0, titleBuffer.sizeCopied);

    final CharArrayBuffer subtitleBuffer = holder.subtitleBuffer;
    cursor.copyStringToBuffer(DataQuery.SUBTITLE, subtitleBuffer);
    item.getText2().setText(subtitleBuffer.data, 0, subtitleBuffer.sizeCopied);
}
```

get the buffers

```
@Override public View onCreateView(LayoutInflater inflater, ViewGroup parent) {
    final View v = inflater.inflate(R.layout.two_line_list_item, parent, false);
    v.setTag(new ViewHolder());
    return v;
}
```

attach buffers to
the itemview

```
private static class ViewHolder {
    CharArrayBuffer titleBuffer = new CharArrayBuffer(128);
    CharArrayBuffer subtitleBuffer = new CharArrayBuffer(128);
}
```

```
@Override public void bindView(View view, Context context, Cursor cursor) {
    final TwoLineListItem item = (TwoLineListItem) view;
    final ViewHolder holder = (ViewHolder) view.getTag();

    final CharArrayBuffer titleBuffer = holder.titleBuffer;
    cursor.copyStringToBuffer(DataQuery.TITLE, titleBuffer);
    item.getText1().setText(titleBuffer.data, 0, titleBuffer.sizeCopied);

    final CharArrayBuffer subtitleBuffer = holder.subtitleBuffer;
    cursor.copyStringToBuffer(DataQuery.SUBTITLE, subtitleBuffer);
    item.getText2().setText(subtitleBuffer.data, 0, subtitleBuffer.sizeCopied);
}
```

copy column
content to buffer

get the buffers

```
@Override public View onCreateView(LayoutInflater inflater, ViewGroup parent) {
    final View v = inflater.inflate(R.layout.two_line_list_item, parent, false);
    v.setTag(new ViewHolder());
    return v;
}
```

attach buffers to
the itemview

```
private static class ViewHolder {
    CharArrayBuffer titleBuffer = new CharArrayBuffer(128);
    CharArrayBuffer subtitleBuffer = new CharArrayBuffer(128);
}
```

```
@Override public void bindView(View view, Context context, Cursor cursor) {
```

```
    final TwoLineListItem item = (TwoLineListItem) view;
```

```
    final ViewHolder holder = (ViewHolder) view.getTag();
```

copy column
content to buffer

get the buffers

```
    final CharArrayBuffer titleBuffer = holder.titleBuffer;
```

```
    cursor.copyStringToBuffer(DataQuery.TITLE, titleBuffer);
```

```
    item.getText1().setText(titleBuffer.data, 0, titleBuffer.sizeCopied);
```

```
    final CharArrayBuffer subtitleBuffer = holder.subtitleBuffer;
```

```
    cursor.copyStringToBuffer(DataQuery.SUBTITLE, subtitleBuffer);
```

```
    item.getText2().setText(subtitleBuffer.data, 0, subtitleBuffer.sizeCopied);
```

set the buffer
to the TextView

```
@Override public void onCreate(Bundle savedInstanceState, Context context, Cursor cursor, ViewGroup parent) {
```

```
    final View view = LayoutInflater.from(context).inflate(
```

```
        R.layout.two_line_list_item, parent, false);
```

```
    v.setTag(new ViewHolder());
```

```
    return v;
```

attach buffers to
the itemview

```
}
```

FLATTEN VIEW HIERARCHIES



PERFECTLY MASTER THE ANDROID UI TOOLKIT

1 **GridLayout**


RelativeLayout **2**

3 **<merge />**

1 GridLayout


A Layout that places its children in a
rectangular grid

1 GridLayout





12 VIEWS

1 GridLayout



12 VIEWS



9 VIEWS

A **Layout** where the positions of the children can be described in relation to each other or to the parent.

RelativeLayout²

A Layout where the positions of the children can be described in relation to each other or to the parent.



RelativeLayout

2

Flatten hierarchy

```
<?xml version="1.0" encoding="utf-8"?>
<ImageView
    xmlns:android="http://schemas.android.com/apk/res/android"
    android:layout_width="wrap_content"
    android:layout_height="wrap_content"
    android:src="@drawable/icon" />

<TextView
    xmlns:android="http://schemas.android.com/apk/res/android"
    android:layout_width="wrap_content"
    android:layout_height="wrap_content"
    android:text="@string/title" />
```

3 **<merge />**

```
<?xml version="1.0" encoding="utf-8"?>
```

```
<ImageView
```

```
  xmlns:android="http://schemas.android.com/apk/res/android"
```

```
  android:layout_width="wrap_content"
```

```
  android:layout_height="wrap_content"
```

```
  android:src="@drawable/icon" />
```

INVALID XML DOCUMENT

```
  android:src="@drawable/icon" />
```

```
  android:layout_width="wrap_content"
```

```
  android:layout_height="wrap_content"
```

```
  android:text="@string/title" />
```

3 **<merge />**


```
<?xml version="1.0" encoding="utf-8"?>
<FrameLayout
  xmlns:android="http://schemas.android.com/apk/res/android"
  android:layout_width="fill_parent"
  android:layout_height="fill_parent" >

  <ImageView
    android:layout_width="wrap_content"
    android:layout_height="wrap_content"
    android:src="@drawable/icon" />

  <TextView
    android:layout_width="wrap_content"
    android:layout_height="wrap_content"
    android:text="@string/title" />

</FrameLayout>
```

3 **<merge />**

```
<?xml version="1.0" encoding="utf-8"?>
<FrameLayout
    xmlns:android="http://schemas.android.com/apk/res/android"
    android:layout_width="fill_parent"
    android:layout_height="fill_parent" >
```

useless ViewGroup

```
<ImageView
    android:layout_width="wrap_content"
    android:layout_height="wrap_content"
    android:src="@drawable/icon" />
```

```
<TextView
    android:layout_width="wrap_content"
    android:layout_height="wrap_content"
    android:text="@string/title" />
```

```
</FrameLayout>
```

3 **<merge />**

```
<?xml version="1.0" encoding="utf-8"?>
<merge
    xmlns:android="http://schemas.android.com/apk/res/android">

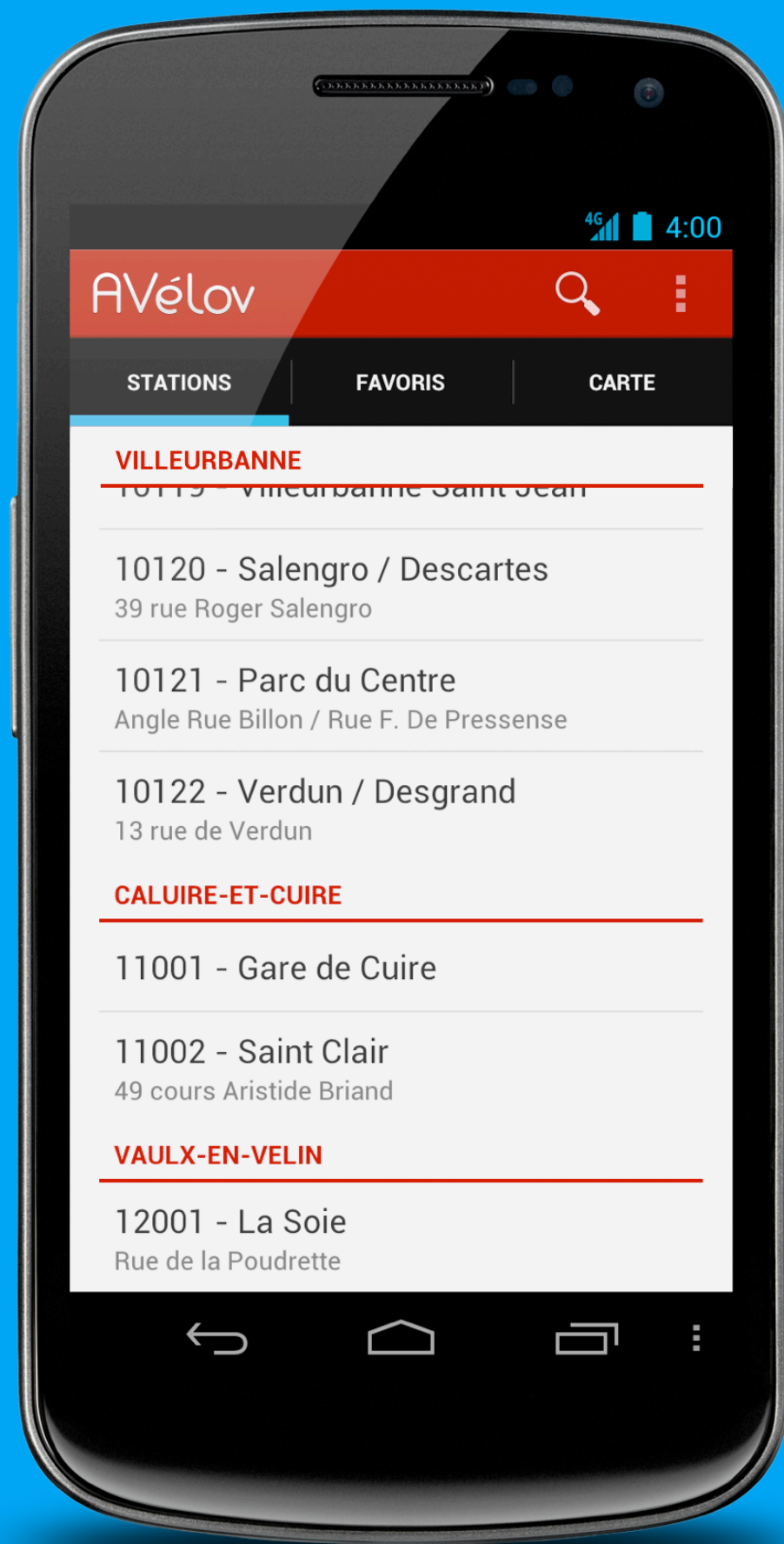
    <ImageView
        android:layout_width="wrap_content"
        android:layout_height="wrap_content"
        android:src="@drawable/icon" />

    <TextView
        android:layout_width="wrap_content"
        android:layout_height="wrap_content"
        android:text="@string/title" />

</merge>
```

3 **<merge />**

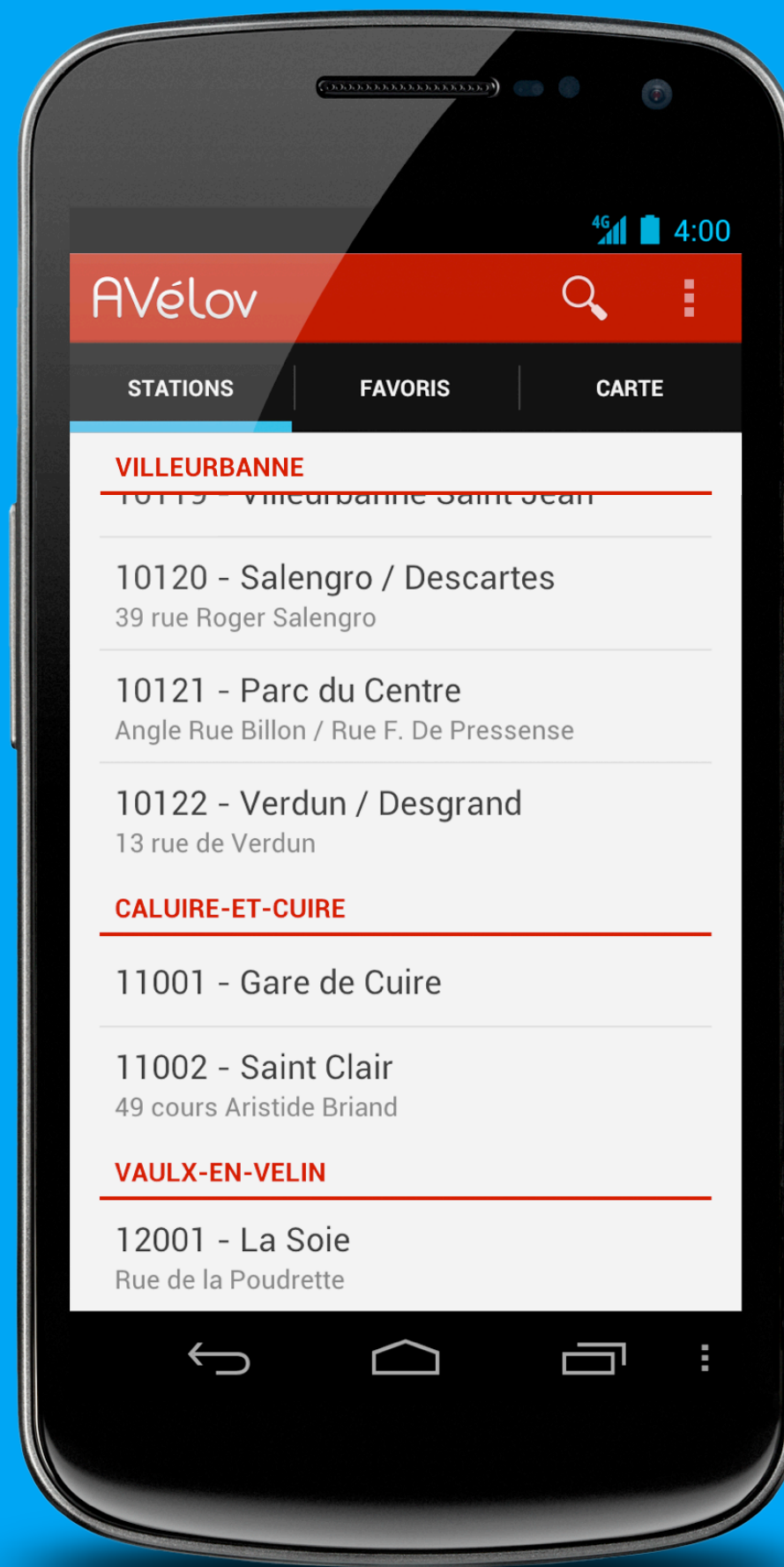
**COOK YOUR OWN VIEWS
WHENEVER NECESSARY**



AVélov



goo.gl/8LDDz



4G 4:00

AVélov



STATIONS

FAVORIS

CARTE

VILLEURBANNE

10119 - Villeurbanne Saint Jean

10120 - Salengro / Descartes

39 rue Roger Salengro

10121 - Parc du Centre

Angle Rue Billon / Rue F. De Pressense

10122 - Verdun / Desgrand

13 rue de Verdun

CALUIRE-ET-CUIRE

11001 - Gare de Cuire

11002 - Saint Clair

49 cours Aristide Briand

VAULX-EN-VELIN

12001 - La Soie

Rue de la Poudrette

VILLEURBANNE

10120 - Salengro / Descartes

39 rue Roger Salengro

10121 - Parc du Centre

Angle Rue Billon / Rue F. De Pressense

10122 - Verdun / Desgrand

13 rue de Verdun

CALUIRE-ET-CUIRE

11001 - Gare de Cuire

11002 - Saint Clair

49 cours Aristide Briand


VAULX-EN-VELIN

12001 - La Soie

Rue de la Poudrette

VILLEURBANNE

VILLEURBANNE



ListView's padding

QUESTION

What are the available techniques to create such a great ListView header?

VILLEURBANNE

```
public class UnderlinedTextView extends TextView {  
  
    private final Paint mPaint = new Paint();  
    private int mUnderlineHeight;  
  
    public UnderlinedTextView(Context context) {  
        super(context);  
    }  
  
    public UnderlinedTextView(Context context, AttributeSet attrs) {  
        super(context, attrs);  
    }  
  
    public UnderlinedTextView(Context context, AttributeSet attrs, int defStyle) {  
        super(context, attrs, defStyle);  
    }  
}
```

```
public class UnderlinedTextView extends TextView {
```

```
    private final Paint mPaint = new Paint();  
    private int mUnderlineHeight;
```

extends TextView

```
    public UnderlinedTextView(Context context) {  
        super(context);  
    }
```

```
    public UnderlinedTextView(Context context, AttributeSet attrs) {  
        super(context, attrs);  
    }
```

```
    public UnderlinedTextView(Context context, AttributeSet attrs, int defStyle) {  
        super(context, attrs, defStyle);  
    }
```

```
}
```

```
@Override public void setPadding(int left, int top, int right, int bottom) {
    super.setPadding(left, top, right, mUnderlineHeight + bottom);
}

public void setUnderlineHeight(int underlineHeight) {
    if (underlineHeight < 0) underlineHeight = 0;
    if (underlineHeight != mUnderlineHeight) {
        mUnderlineHeight = underlineHeight;
        super.setPadding(getPaddingLeft(), getPaddingTop(), getPaddingRight(),
            getPaddingBottom() + mUnderlineHeight);
    }
}

public void setUnderlineColor(int underlineColor) {
    if (mPaint.getColor() != underlineColor) {
        mPaint.setColor(underlineColor);
        invalidate();
    }
}

@Override protected void onDraw(Canvas canvas) {
    super.onDraw(canvas);
    canvas.drawRect(0, getHeight() - mUnderlineHeight, getWidth(), getHeight(), mPaint);
}
```

```
@Override public void setPadding(int left, int top, int right, int bottom) {  
    super.setPadding(left, top, right, mUnderlineHeight + bottom);  
}
```

use padding to avoid
measurements

```
public void setUnderlineHeight(int underlineHeight) {  
    if (underlineHeight < 0) underlineHeight = 0;  
    if (underlineHeight != mUnderlineHeight) {  
        mUnderlineHeight = underlineHeight;  
        super.setPadding(getPaddingLeft(), getPaddingTop(), getPaddingRight(),  
            getPaddingBottom() + mUnderlineHeight);  
    }  
}
```

use padding to avoid measurements

```
public void setUnderlineColor(int underlineColor) {  
    if (mPaint.getColor() != underlineColor) {  
        mPaint.setColor(underlineColor);  
        invalidate();  
    }  
}
```

```
@Override protected void onDraw(Canvas canvas) {  
    super.onDraw(canvas);  
    canvas.drawRect(0, getHeight() - mUnderlineHeight, getWidth(), getHeight(), mPaint);  
}
```

```
@Override public void setPadding(int left, int top, int right, int bottom) {  
    super.setPadding(left, top, right, mUnderlineHeight + bottom);  
}
```

use padding to avoid
measurements

```
public void setUnderlineHeight(int underlineHeight) {  
    if (underlineHeight < 0) underlineHeight = 0;  
    if (underlineHeight != mUnderlineHeight) {  
        mUnderlineHeight = underlineHeight;  
        super.setPadding(getPaddingLeft(), getPaddingTop(), getPaddingRight(),  
            getPaddingBottom() + mUnderlineHeight);  
    }  
}
```

use padding to avoid measurements

```
public void setUnderlineColor(int underlineColor) {  
    if (mPaint.getColor() != underlineColor) {  
        mPaint.setColor(underlineColor);  
        invalidate();  
    }  
}
```

extend TextView default behavior

```
@Override protected void onDraw(Canvas canvas) {  
    super.onDraw(canvas);  
    canvas.drawRect(0, getHeight() - mUnderlineHeight, getWidth(), getHeight(), mPaint);  
}
```


ASSERTION

**DEVELOPERS TEND TO BE «NEVER SATISFIED»
PEOPLE THAT ARE ALWAYS
ASKING FOR MORE**

Yep, this is the exact same
definition of «being French»

VIEW & VIEWGROUP

have been designed to be easily
extended via inheritance

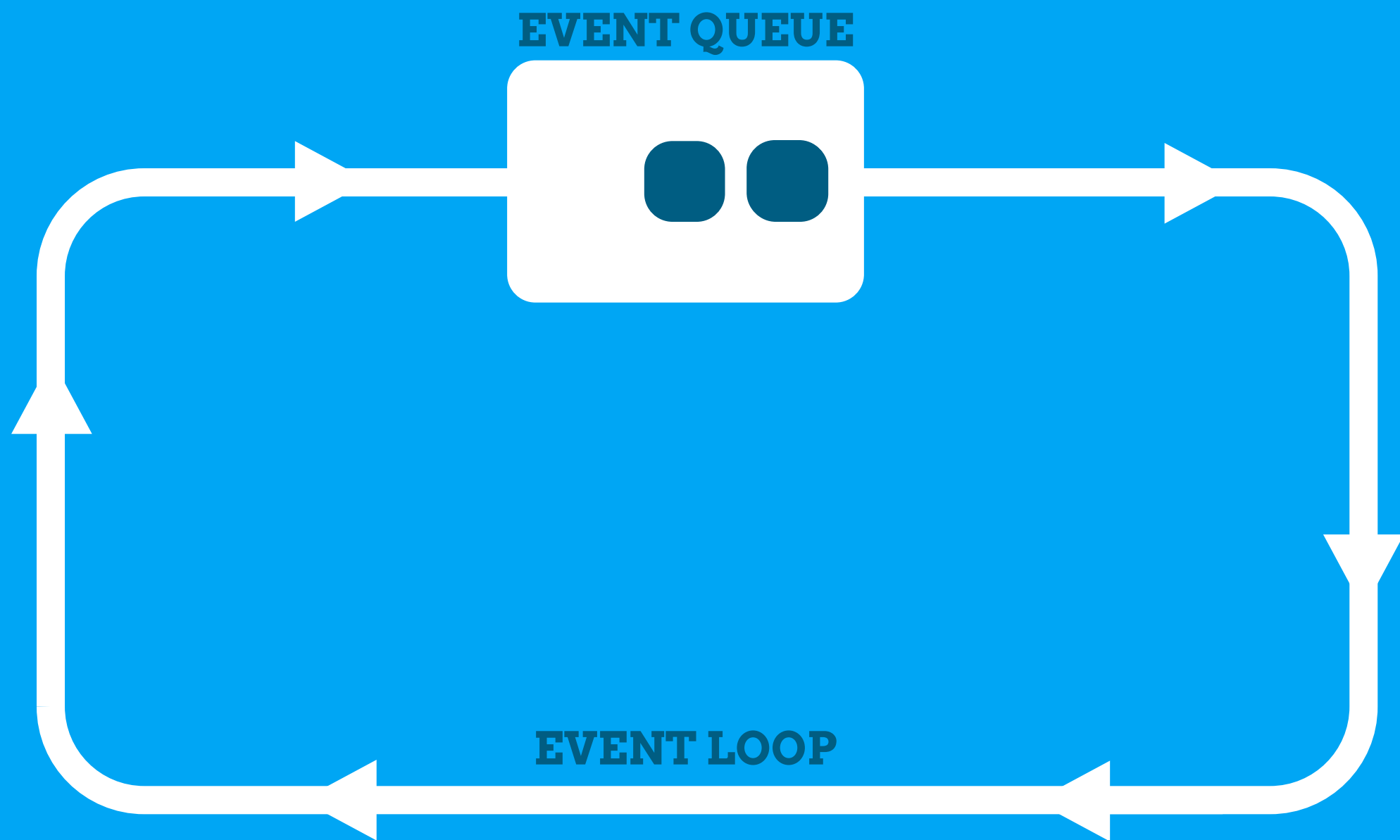
GET OFF THE MAIN THREAD



**DON'T BLOCK THE MAIN
THREAD**

TRUE FACT

**THE MAIN THREAD
IS WHERE ALL EVENTS
ARE DISPATCHED**



BE
MINDFUL
WITH
CRITICAL METHODS

onMeasure
onLayout
onDraw
onTouchEvent

3

MAIN OPERATIONS

to perform in background

disc
network
hardware

**MOVE WORK OFF THE
MAIN THREAD**

THE JAVA WAY...

Plain old Java
`java.util.concurrent`

THE JAVA WAY...

FOR BEARDED MEN ONLY

and java

java.util.concurrent

**YOU ARE MORE
THIS KIND OF GUY?**



THE ANDROID WAY...

Handler

AsyncTask

Loader

IntentService

DO LESS AND APPROPRIATELY



**CACHE VALUES NOT TO
OVER COMPUTE THEM**

DO YOU REMEMBER THIS?

```
@Override
public View getView(int position, View convertView, ViewGroup parent) {
    if (convertView == null) {
        convertView = inflater.inflate(
            android.R.layout.two_line_list_item, // resource
            parent,                               // parent
            false);                             // attach
    }

    ((TextView) convertView.findViewById(android.R.id.text1))
        .setText(TITLES.get(position));
    ((TextView) convertView.findViewById(android.R.id.text2))
        .setText(SUBTITLES.get(position));

    return convertView;
}
```


QUESTION

**How to avoid having
findViewById executed
at every call to getView?**

QUESTION

How to avoid having
findViewById executed
at every call to **getView**?

ANSWER

Caching it!

VIEW HOLDER

```
static class ViewHolder {  
    TextView text1;  
    TextView text2;  
}
```

AVOID REPETITIVE EXECUTIONS

@Override

```
public View getView(int position, View convertView, ViewGroup parent) {
```

```
    ViewHolder holder;
```

```
    if (convertView == null) {
```

```
        convertView = mInflater.inflate(
```

```
            android.R.layout.two_line_list_item, parent, false);
```

```
        holder = new ViewHolder();
```

```
        holder.text1 = (TextView) convertView.findViewById(android.R.id.text1);
```

```
        holder.text2 = (TextView) convertView.findViewById(android.R.id.text2);
```

```
        convertView.setTag(holder);
```

```
    } else {
```

```
        holder = (ViewHolder) convertView.getTag();
```

```
    }
```

```
    holder.text1.setText(STRINGS.get(position));
```

```
    holder.text2.setText(STRINGS.get(position));
```

```
    return convertView;
```

```
}
```

AVOID REPETITIVE EXECUTIONS

@Override

```
public View getView(int position, View convertView, ViewGroup parent) {
```

```
    ViewHolder holder;
```

```
    if (convertView == null) {
```

```
        convertView = mInflater.inflate(
```

```
            android.R.layout.two_
```

cache refs to the children

```
            holder = new ViewHolder();
```

```
            holder.text1 = (TextView) convertView.findViewById(android.R.id.text1);
```

```
            holder.text2 = (TextView) convertView.findViewById(android.R.id.text2);
```

```
            convertView.setTag(holder);
```

```
    } else {
```

```
        holder = (ViewHolder) convertView.getTag();
```

```
    }
```

```
    holder.text1.setText(STRINGS.get(position));
```

```
    holder.text2.setText(STRINGS.get(position));
```

```
    return convertView;
```

```
}
```

AVOID REPETITIVE EXECUTIONS

@Override

```
public View getView(int position, View convertView, ViewGroup parent) {
```

```
    ViewHolder holder;
```

```
    if (convertView == null) {
```

```
        convertView = inflater.inflate(
```

```
            android.R.layout.two_
```

cache refs to the children

```
            holder = new ViewHolder();
```

```
            holder.text1 = (TextView) convertView.findViewById(android.R.id.text1);
```

```
            holder.text2 = (TextView) convertView.findViewById(android.R.id.text2);
```

```
            convertView.setTag(holder);
```

```
    } else {
```

```
        holder = (ViewHolder) convertView.getTag();
```

retrieve cached refs

```
    }
```

```
    holder.text1.setText(STRINGS.get(position));
```

```
    holder.text2.setText(STRINGS.get(position));
```

```
    return convertView;
```

```
}
```

AVOID REPETITIVE EXECUTIONS

@Override

```
public View getView(int position, View convertView, ViewGroup parent) {
```

```
    ViewHolder holder;
```

```
    if (convertView == null) {
```

```
        convertView = inflater.inflate(
```

```
            android.R.layout.two_
```

cache refs to the children

```
        holder = new ViewHolder();
```

```
        holder.text1 = (TextView) convertView.findViewById(android.R.id.text1);
```

```
        holder.text2 = (TextView) convertView.findViewById(android.R.id.text2);
```

```
        convertView.setTag(holder);
```

```
    } else {
```

```
        holder = (ViewHolder) convertView.getTag();
```

retrieve cached refs

```
    }
```

```
    holder.text1.setText(STRINGS.get(position));
```

```
    holder.text2.setText(STRINGS.get(position));
```

```
    return convertView;
```

use cached refs

```
}
```

**GIVE PRORITITY TO YOUR
THREADS**


```
private static final int MSG_LOAD = 0xbeef;
private Handler mHandler = new Handler(Looper.getMainLooper());

public void loadUrl(final String url) {
    new Thread(new Runnable() {
        @Override public void run() {
            Process.setThreadPriority(Process.THREAD_PRIORITY_BACKGROUND);

            InputStream i = null;
            Bitmap b = null;
            try {
                i = new URL(url).openStream();
                b = BitmapFactory.decodeStream(i);
            } catch (Exception e) {
            } finally {
                if (i != null) try { i.close(); } catch (IOException e) {}
            }

            Message.obtain(mHandler, MSG_LOAD, b).sendToTarget();
        }
    }).start();
}
```

```
private static final int MSG_LOAD = 0xbeef;
private Handler mHandler = new Handler(Looper.getMainLooper());

public void loadUrl(final String url) {
    new Thread(new Runnable() {
        @Override public void run() {
            Process.setThreadPriority(Process.THREAD_PRIORITY_BACKGROUND);

            InputStream i = null;
            Bitmap b = null;
            try {
                i = new URL(url).openStream();
                b = BitmapFactory.decodeStream(i);
            } catch (Exception e) {
            } finally {
                if (i != null) try { i.close(); } catch (IOException e) {}
            }

            Message.obtain(mHandler, MSG_LOAD, b).sendToTarget();
        }
    }).start();
}
```

set a low priority

```

private static final int MSG_LOAD = 0xbeef;
private Handler mHandler = new Handler(Looper.getMainLooper());

public void loadUrl(final String url) {
    new Thread(new Runnable() {
        @Override public void run() {
            Process.setThreadPriority(Process.THREAD_PRIORITY_BACKGROUND);

            InputStream i = null;
            Bitmap b = null;
            try {
                i = new URL(url).openStream();
                b = BitmapFactory.decodeStream(i);
            } catch (Exception e) {}
            finally {
                if (i != null) try { i.close(); } catch (IOException e) {}
            }

            Message.obtain(mHandler, MSG_LOAD, b).sendToTarget();
        }
    }).start();
}

```

set a low priority

post a Message to
callback the UI Thread

**FAVOR UI TO BACKGROUND
COMPUTATIONS**

ListView can have

3 SCROLL STATES

The current ListView's scroll state can be obtained using an **OnScrollListener**

1 IDLE

2 TOUCH SCROLL

3 FLING

1 IDLE

The view is **not** scrolling

2 TOUCH SCROLL

The user is scrolling using touch, and their finger is still on the screen

The user had previously been scrolling using touch and had performed a **fling**. The **animation** is now coasting to a stop

Avoid blocking the animation
pause worker Threads

3
FLING

```
getListView().setOnScrollListener(mScrollListener);
```

```
private OnScrollListener mScrollListener = new OnScrollListener() {
```

```
    @Override
```

```
    public void onScrollStateChanged(AbsListView view, int scrollState) {
```

```
        ImageLoader imageLoader = ImageLoader.get(getContext());
```

```
        imageLoader.setPaused(scrollState == OnScrollListener.SCROLL_STATE_FLING);
```

```
    }
```

```
    @Override
```

```
    public void onScroll(AbsListView view, int firstVisibleItem, int visibleItemCount,  
        int totalItemCount) {
```

```
        // Nothing to do
```

```
    }
```

```
};
```

```
getListView().setOnScrollListener(mScrollListener);
```

set the listener

```
private OnScrollListener mScrollListener = new OnScrollListener() {
```

```
    @Override
```

```
    public void onScrollStateChanged(AbsListView view, int scrollState) {
```

```
        ImageLoader imageLoader = ImageLoader.get(getContext());
```

```
        imageLoader.setPaused(scrollState == OnScrollListener.SCROLL_STATE_FLING);
```

```
    }
```

```
    @Override
```

```
    public void onScroll(AbsListView view, int firstVisibleItem, int visibleItemCount,  
        int totalItemCount) {
```

```
        // Nothing to do
```

```
    }
```

```
};
```

```
getListView().setOnScrollListener(mScrollListener);
```

set the listener

```
private OnScrollListener mScrollListener = new OnScrollListener() {
```

```
    @Override
```

```
    public void onScrollStateChanged(AbsListView view, int scrollState) {
```

```
        ImageLoader imageLoader = ImageLoader.get(getContext());
```

```
        imageLoader.setPaused(scrollState == OnScrollListener.SCROLL_STATE_FLING);
```

```
    }
```

(un)pause ImageLoader

```
    @Override
```

```
    public void onScroll(AbsListView view, int firstVisibleItem, int visibleItemCount,  
        int totalItemCount) {
```

```
        // Nothing to do
```

```
    }
```

```
};
```

CONCLUSION



**DO NOT BLOCK
THE MAIN THREAD**

**FLATTEN YOUR
VIEW HIERARCHY**

**LAZY LOAD AND REUSE
WHENEVER POSSIBLE**

**PRIORITIZE TASKS: UI
ALWAYS COMES FIRST**

CYRIL MOTTIER

@cyrilmottier

android.cyrilmottier.com